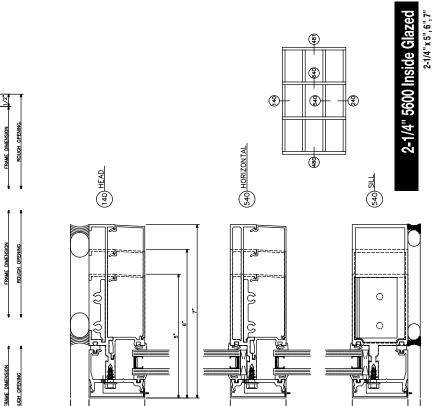


(481) JAMB

438 LEFT JAMB

W



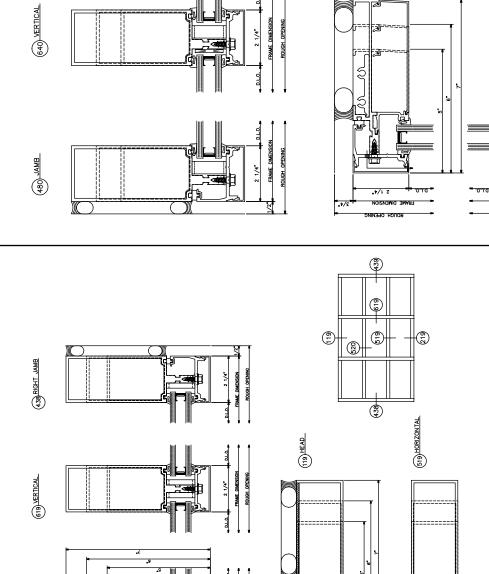
.†∕۱

NOISNAMIC AMAN

520 OPTIONAL HORIZONTAL

.*/I Z

NANG 3



FRAME DIMENSION

齨

ROUGH OPENING 2 1/4°

_†/ι Շ

NOISNEMIC ENVIRENCEION

n a =

.

.*/1 2

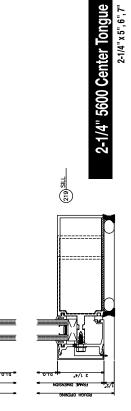
BAME DIMENSI

Ħ 2 1/4"

C

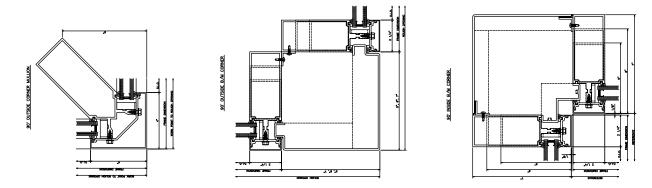
- - O---

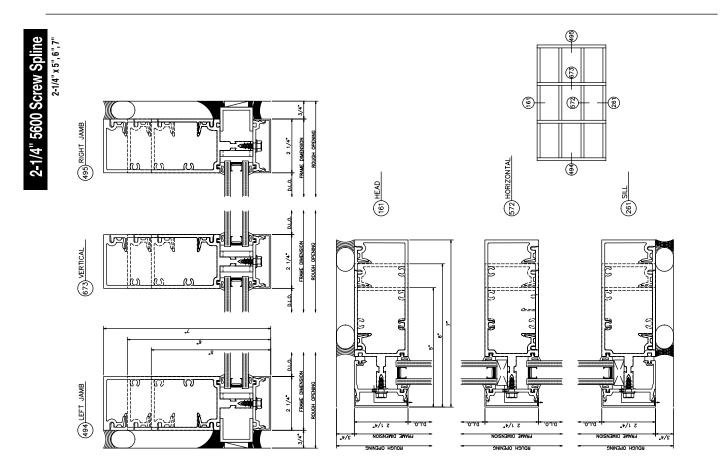
2 1/4

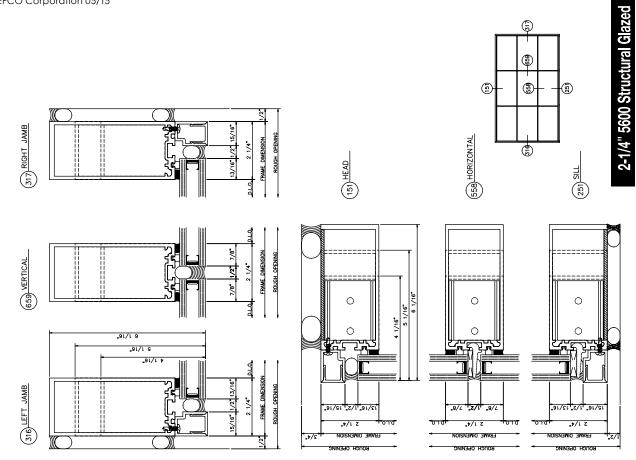


NOISNEMIN ENVIR

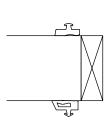








2-1/4" 5600 Center Tongue Glazing





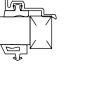






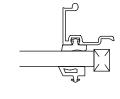


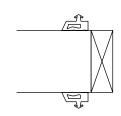
1 1/4" GLAZING





9/16" GLAZING



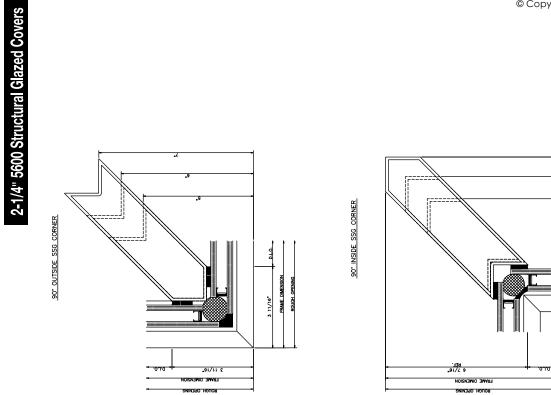


1/2" GLAZING

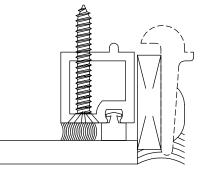
1/4" GLAZING

൧ m

n



1/4" GLAZING



5 9/16" 6 7/16

4 9/16"

NOUGH OPENIN